


Commercial Water

Goulds Pumps

2AUW, 3AUW

Gasoline Engine Self-Priming Centrifugal Portable Contractor Pumps







FEATURES Reliable S

- Reliable Subaru Robin engines:
 - · Overhead cam design
 - Low oil shutdown
 - Automatic decompression system
- Lightweight, portable and compact design.
- Die cast aluminum casing, engine housing and volute.
- Durable cast iron impeller.
- Trouble-free mechanical seal, carbon/ ceramic/BUNA-N.
- Rugged, convenient carry handle/base.
- Multi-position discharge connection.
- Injection molded suction strainers.
- Fittings to accommodate NPT connections.
- Available in 2 sizes:
 - 2" connections, 4.5 HP
 - 3" connections, 6.0 HP.

Goulds Pumps is a brand of ITT Corporation.

www.goulds.com

Engineered for life

Goulds Pumps

APPLICATIONS

Home, farm and cottage water systems and booster service.

PUMP SPECIFICATIONS

2AUW (2" Connections):

Length: 20.50"Width: 15.00"Height: 15.75"Weight: 45 lbs.Solids: ½" Dia.

3AUW (3" Connections):

Length: 20.75"
Width: 15.50"
Height: 17.25"
Weight: 52 lbs.
Solids: ½" Dia.

ENGINE SPECIFICATIONS

2AUW (2" Connections):

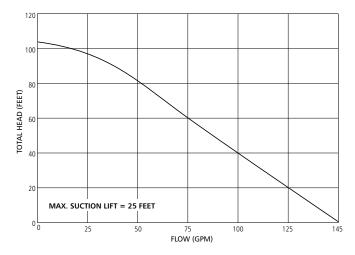
Horsepower: 4.5 HP
Displacement: 126 cc
Fuel capacity: .7 gal.
Oil capacity: 20 oz.
Air cleaner: Paper
Ignition: Electronic
Run time: 2.7 hours

3AUW (3" Connections):

Horsepower: 6.0 HP
Displacement: 169 cc
Fuel capacity: .95 gal.
Oil capacity: 20 oz.
Air cleaner: Paper
Ignition: Electronic
Run time: 2.5 hours

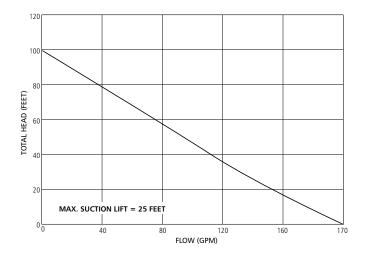
2AUW PERFORMANCE

Flow (GPM)	0	25	50	75	100	125	145
TDH (Ft.)	105	96	80	60	40	20	0




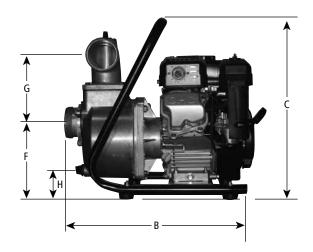
3AUW PERFORMANCE

Flow (GPM)	0	40	80	120	160	170
TDH (Ft.)	100	78	57	35	14	0



DIMENSIONS AND WEIGHTS





Model	Dimension (in inches)								Weight
iviouei	Α	В	С	D	E	F	G	Н	(lbs.)
2AU	15	18¾	15¾	143//8	5	71/4	51/4	21/2	59
3AU	15	203/4	181/2	123/4	6	73/4	71/4	21/2	63



Cart order number is 16K78.

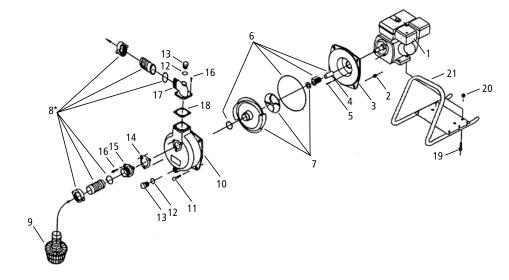
Cart is sold unassembled, requires assembly and pump mounting.



COMPONENTS LIST

Item No.	Part Description	Item No.	Part Description			
1	Engine – 4½ HP	9	Suction strainer			
Engine – 6 HP		10	Pump housing			
2	Locknut – 3/8" – 16	11	Bolt – 3/8" – 16" x 11/2"			
3	Engine adapter	12	O-ring, drain/filler plug			
4	Aluminum washer – 5/16"	13	Drain/fill plug			
5	Bolt - 5/16" - 24" x 3/4"	14	Flapper valve			
	Seal assembly	15	Suction flange BSP*			
6	Shaft sleeve	13	Suction flange NPT			
	O-ring housing	16	Bolt - 5/16" - 18" x 7/8"			
	O-ring volute	17	Discharge elbow BSP*			
	Impeller	17	Discharge elbow NPT			
7	Volute	18	Discharge gasket			
	Imp. shim: 010, 020, 030	19	Bolt - 5/16" - 18" x 11/2"			
8* -	Hose mounting gasket	20	Lock nut — 5/16" — 18			
	Hose mounting nipple	21	Cradle assembly			
	Hose mounting nut	*Supplied	d with 2AU, built before September 2005.			
	Suction strainer	BSP fittings no longer available.				

BSP fittings no longer available.





ITT

2881 East Bayard Street, Seneca Falls, NY 13148 Phone: (315) 568-7123 • Fax: (315) 568-7973

www.goulds.com

Goulds Pumps is a registered trademark of ITT Corporation. ITT, the Engineered Blocks Symbol and Engineered for Life are registered trademarks of ITT Manufacturing Enterprises, Inc.