Liberty Pumps®

50-Series



Cast Iron Submersible Sump/Effluent **Pumps**

1/3 hp 1-1/2" Discharge 1/2" Solids Handling

Features:

- Unique one-piece cast body eliminates motor housing seal ring
- Durable epoxy powder coat finish
 - Vortex style impeller
 - Permanently sealed and **lubricated bearings**
- Quick-disconnect 10' standard power cord allows replacement of cord in seconds without breaking seals to motor. (25' length optional)
 - Heavy duty VMF switch on vertical float models

Models:

250 Manual

251 Wide-Angle Float

253 Wide-Angle Float, Series Plug

257 VMF, Vertical Magnetic Float

Wide-Angle Floats are mercury-free, mechanically activated.

innovate. evolve.

Available with Wide-Angle Switch

250-SERIES

1/3 hp Sump/Effluent Pumps for Professionals!

ALL MODELS FEATURE:

- Rugged 1/3 hp motor, oil filled with thermal overload protection.
- 1/2" solids handling.
- 1-1/2" discharge.
- Hermetically sealed motor and switch cavities, and permanently lubricated bearings.
- Liberty's UNI-BODY casting a solid, onepiece housing that eliminates the lower motor seal ring found on other pumps.
- Epoxy powder coat finish
- Vortex style impeller for superior solids-handling. Made of high temperature engineering polymer.
- Quick-disconnect 10' standard power cord allows replacement of cord in seconds without breaking seals to motor. (25' length optional) For 25' cord option, add a "-2" suffix to model number. Example: 257-2 for Model 257 with 25' cord.
- Fasteners all non-corrosive stainless steel.
- 416 stainless steel rotor shaft.
- 2 YEAR LIMITED WARRANTY

MOTOR SPECIFICATIONS:

1/3 hp 115V 5.2 amps 60Hz Thermally Protected & Permanently Lubricated

Maximum Fluid Temperature: 140°F

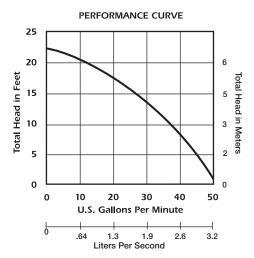
DIMENSIONAL DATA:

Weight: Model 257: 20 lbs.

Height: 10.5"

Major Width: 9.6" (manual model 250)

PERFORMANCE CURVE

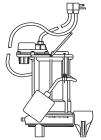


EFFLUENT MODELS


Model 250 Manual, no switch.



Model 251 Quick-disconnect wide-angle float, mercury-free.



Model 253 Wide-angle float with series (piggy-back) plug, allows manual operation of pump.



SUMP

Model 257 VMF VMF switch, magnetically operated vertical float operates in a 10" diameter sump.





Dual safety certification for the United States and Canada.

Specifications are subject to change without notice.