Model 005 Cartridge Circulator

The compact Taco 005 Cartridge Circulator is designed for quiet, efficient operation in hydronic heating, chilled water, and domestic water systems. Its unique field-serviceable cartridge contains all moving parts. Replacing the cartridge rebuilds the circulator. With no mechanical seal, the self-lubricating, maintenance free design provides unmatched reliability. Flow characteristics for the 005 make it the ideal circulator for a wide range of applications. Available in Cast Iron, Bronze or Stainless Steel construction.





Submittal Data Information Model 005 Cartridge Circulator

Submittal Data # 101-030 Supersedes: 09/01/03 Effective: 06/15/09

Features

- Standard High Capacity Output-Compact Design
- Quiet, Efficient Operation
- Direct Drive-Low Power Consumption
- Unique Replaceable Cartridge Design-Field Serviceable
- Self Lubricating
- · No Mechanical Seal
- Unmatched Reliability-Maintenance Free
- Universal Flange to Flange Dimensions
- Cast Iron, Bronze or Stainless Steel Construction

Materials of Construction

Casing (Volute): Cast Iron, Bronze or St. Steel

Stator Housing: Steel

Cartridge: Stainless Steel
Impeller: Non-Metallic
Shaft: Ceramic
Bearings: Carbon
O-Ring & Gaskets: EPDM

Model Nomenclature

F - Cast Iron, Flanged

BF - Bronze, Flanged

SF - Stainless Steel, Flanged

Variations:

- Z Zoning Circulator
- | Bronze Cartridge with Cast Iron Casing

Performance Data

Flow Range: 0 – 19 GPM Head Range: 0 – 9 Feet

Minimum Fluid Temperature: 40°F (4°C)

Maximum Fluid Temperature, Cast Iron: 230°F (110°C) Maximum Fluid Temperature, Bronze: 220°F (104°C)

Maximum Working Pressure: 125 psi

Connection Sizes: 3/4", I", I-I/4", I-I/2" Flanged



FOR INDOOR USE ONLY

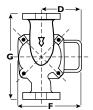
Application

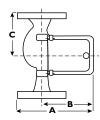
- Hydronic Heating/Cooling Hydro-Air Fan Coils
- Radiant
- Domestic Water Recirculation
- Indirect Water Heaters
- Solar Thermal

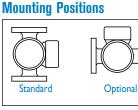
The Taco 005 is designed for a wide range of residential and light commercial water circulating applications. It's unique replaceable cartridge contains all of the moving parts and allows for easy service, instead of replacing the entire circulator. Compact, direct-drive, low power consumption design is ideal for high efficiency jobs.

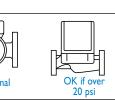
Pump Dimensions & Weights

		Α		В		С		D		F		G		Ship Wt.	
Model	Casing	in.	mm	in.	mm	in.	mm	in.	mm	in.	mm	in.	mm	lbs.	Kg
005-F2	Cast Iron	5-5/8	143	4	102	3-3/16	81	2-15/16	75	4-3/4	121	6-3/8	162	8.0	3.6
005-BF2	Bronze	5-5/8	143	4	102	3-3/16	81	2-15/16	75	4-3/4	121	6-3/8	162	8.0	3.6
005-SF2	St. Steel	5-5/8	143	4	102	3-3/16	81	2-15/16	75	4-3/4	121	6-3/8	162	7.0	3.2





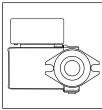




Electrical Data

Model	Volts	Hz	Ph	Amps	RPM	HP				
005-F2	115	60	1	.52	3250	1/35				
005-BF/SF	115	60	1	.54	3250	1/35				
Motor Type	Permanent Split Capacitor Impedance Protected									
Motor Options	220/50/1, 220/60/1, 230/60/1, 100/110/50/60/1									

Flange Orientation



Performance Field - 60Hz

