## "Quality Pumps Since 1939"

Product information presented here reflects conditions at time of publication. Consult factory regarding discrepancies or inconsistencies.



MAIL TO: P.O. BOX 16347 • Louisville, KY 40256-0347

SHIP TO: 3649 Cane Run Road • Louisville, KY 40211-1961

(502) 778-2731 • 1 (800) 928-PUMP • FAX (502) 774-3624



SECTION: 2.30.015

FM1495

Supersedes 0404

visit our web site: www.zoeller.com

#### **COMPARE THESE FEATURES**

- Non-Clogging Vortex Impeller Design.
- Float operated, submersible (NEMA 6) 2-pole switch.
- Durable cast iron construction. Cast iron switch cap, motor, and pump housing.
- Engineered plastic base.
- Stainless steel screws, bolts, handle, guard, arm and seal assembly.
- Engineered, glass-filled, plastic impeller with metal insert.
- UL Listed 3-wire cord and plug. 15 ft. cord standard for automatic & nonautomatic.
- Corrosion resistant powder coated epoxy finish.
- Motor .4 HP 115V & 230V, 1Ph., 60 Hz, 1725 RPM, oil filled PSC motor, hermetically sealed, automatic reset thermal overload protection.
- Upper and lower sleeve bearings running in bath of oil.
- Carbon and ceramic shaft seal.
- Passes 2 inch spherical solids.
- 2" NPT Discharge.
- On point 121/2" • Off point - 41/2"

**Note:** The sizing of effluent systems normally requires variable level float(s) controls and properly sized basins to achieve required pumping cycles or dosing timers with nonautomatic pumps.

#### SIMPLEX AND DUPLEX SYSTEMS AVAILABLE



Manufacturers of . . .

"Quality Pumps Since 1939"

### **264 SERIES**

# "WASTE-MATE"

(For Pump Prefix Identification see News & Views 0052)

**SUBMERSIBLE** 



Standard C22.2 No. 108

## SEWAGE/EFFLUENT\* OR DEWATERING PUMP

2" NPT DISCHARGE



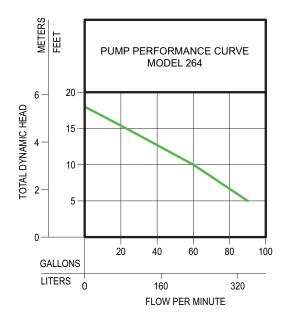




#### **MODELS AVAILABLE**

- Automatic
- Nonautomatic (for variable level systems)
- BE & BN264 available packaged with Piggyback variable level float switch.

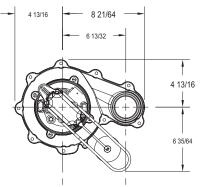
\*May be used in those states where codes do not restrict solids size in effluent systems.

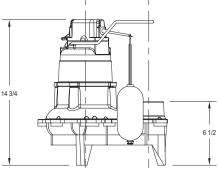


## TOTAL DYNAMIC HEAD/FLOW SEWAGE AND DEWATERING

MODEL		264		
Feet	Meters	Gallons	Liters	
5	1.5	90	341	
10	3.0	60	227	
15	4.6	23	87	
Shut-off Head:		18 ft (5.5 m)		

009931





SK1643

#### **CONSULT FACTORY FOR SPECIAL APPLICATIONS**

• Electrical alternators for duplex systems available with variable level float switches. • For "M" and "D" models, the approximate gallons pumped

Minimum recommended basin size

Simplex-18"x30" Duplex-30"x36"

Standard Automatic - Weight 34.5 lbs. .4 H.P.

· High water alarms available.

· Mechanical alternators available for duplex systems.

▲ CAUTION Maximum temperature of sewage or dewatering must be limited to 130°F (54°C). For over 130°F (54°C) special quotation required.

For "M" and "D" models, the approximate gallons pumped out per cycle are:

Tank Diameter	Gallons Pumped		
18" Simplex	8 Gallons		
24" Simplex	15 Gallons		
30" Duplex	22 Gallons		
36" Duplex	33 Gallons		
48" Duplex	60 Gallons		

264 MODELS		CONTROL SELECTION				
Model	Volts	Ph	Mode	Amps	Simplex	Duplex
M264	115	1	Auto	9.4	1	4
N264	115	1	Non	9.4	2 or 3	4
D264	230	1	Auto	4.7	1	4
E264	230	1	Non	4.7	2 or 3	4

#### **SELECTION GUIDE**

- 1. Integral float operated mechanical switch, no external control required.
- 2. For automatic use single piggyback variable level float switch or double piggyback variable level float switch. Refer to FM0477
- 3. See FM1228 for correct model of simplex control panel.
- 4. See FM0712 for correct model of duplex control panel or FM1663 for a residential alternator system.

#### ▲ CAUTION

For information on additional Zoeller products refer to catalog on Piggyback Variable Level Float Switches, FM0477; Electrical Alternator, FM0486; Mechanical Alternator, FM0495; Sump/Sewage Basins, FM0487, and Single Phase Simplex Pump Control, FM1596; Alarm System, FM0732.

All installation of controls, protection devices and wiring should be done by a qualified licensed electrician. All electrical and safety codes should be followed including the most recent National Electric Code (NEC) and the Occupational Safety and Health Act (OSHA).

#### **RESERVE POWERED DESIGN**

For unusual conditions a reserve safety factor is engineered into the design of every Zoeller pump.





MAIL TO: P.O. BOX 16347 Louisville, KY 40256-0347 SHIP TO: 3649 Cane Run Road Louisville, KY 40211-1961 (502) 778-2731 • 1 (800) 928-PUMP FAX (502) 774-3624

Manufacturers of..

"QUALITY PUMPS SINCE 1939"